

Hard Chess Puzzle # 0088

By

G Bud Games https://gbud.in

December 8, 2021

Contents

| Hard Chess puzzle $\#$ 0088 - Mate in 3 moves | 4 |
|---|----|
| Hard chess puzzle 0088 | 4 |
| Solution to hard chess puzzle 0088 | 5 |
| Solution $1 \ldots \ldots$ | 5 |
| Right moves for the solution to the hard chess puzzle 0088 | 8 |
| Explanation for the moves | 8 |
| Categories of hard chess puzzle 0088 | 9 |
| hard chess puzzle 0088 chart \ldots \ldots \ldots \ldots \ldots \ldots \ldots \ldots | 9 |
| How to view the solution to hard chess puzzle 0088 | 11 |
| How to get help for moves in the hard chess puzzle 0088 | 12 |
| Play chess for free | 13 |

List of Figures

| 1 | Solve this hard chess puzzle 0088. Mate in 3 moves @ |
|----|---|
| | https://gbud.in/gb5bb834 |
| 2 | Solve this hard chess puzzle online with solution @ |
| | https://gbud.in/gb5bb83 |
| 3 | Initial board position of hard chess puzzle 0088 5 |
| 4 | Rxg7+ - Your rook captures opponents pawn and gives |
| | check to opponent's king |
| 5 | Kh8 - Opponent's king can't capture your rook since it is |
| | supported by another rook in battery formation. Hence it |
| | moves to h8 which is the only free square available \ldots \ldots |
| 6 | Rxh7+ - Your rook captures next pawn and gives another |
| | check to opponent's king |
| 7 | Kg8 - Opponent's king moves back to $g7 \ldots \ldots \ldots 7$ |
| 8 | $\operatorname{Rag7}\#$ - Your rook from a file moves and checkmate. Oppo- |
| | nent's king can't move since it is blocked by friendly rook. |
| | This is called Blind swine mate. This is how you can mate |
| | in 3 moves. \ldots \ldots \ldots \ldots \ldots \ldots \ldots \ldots \ldots |
| 9 | hard chess puzzle 88 chart 1 |
| 10 | hard chess puzzle 88 chart $2 \ldots $ |
| 11 | hard chess puzzle 88 chart $3 \ldots $ |
| 12 | hard chess puzzle 88 chart $4 \ldots 11$ |
| 13 | Click the solution button to view solutions @ https://gbud. |
| | in/gb5bb83 |

| 14 | Click the help button to get help on next move @ https: | |
|----|---|----|
| | //gbud.in/gb5bb83 | 12 |
| 15 | Solve more hard puzzles @ https://gbud.in/chshdpz | 12 |
| 16 | Solve other puzzles @ https://gbud.in/chsgppz | 12 |
| 17 | Play chess online for free. Solve puzzles and play with friends | 13 |
| 18 | Solve this puzzle online by scanning this QR code or go to | |
| | the link below | 14 |

Hard Chess puzzle # 0088 - Mate in 3 moves

Solve this hard chess puzzle and improve your chess games through improvement of your chess strategies and chess tactics. This hard puzzle is a subset of kids games.

Puzzle No : 0088
Difficulty level : hard
Description : Mate in 3 moves
Next Move : White
Player level : Advanced
Short URL for puzzle : https://gbud.in/gb5bb83

Hard chess puzzle 0088



Figure 1: Solve this hard chess puzzle 0088. Mate in 3 moves @ https://gbud.in/gb5bb83



Figure 2: Solve this hard chess puzzle online with solution @ https://gbud.in/gb5bb83

Dont forget to check out chess puzzles, easy chess puzzles, medium chess puzzles, hard chess puzzles and chess puzzles collections .

Solution to hard chess puzzle 0088

At this puzzle, next move is by White. The objective of the puzzle is to mate in 3 moves.

See the interactive solution at the puzzle page

Solution 1

Initial board position This is the initial board position of hard chess puzzle 0088.




Figure 3: Initial board position of hard chess puzzle 0088

Move 1 Move by white



Figure 4: Rxg7+ - Your rook captures opponents pawn and gives check to opponent's king.

Move 2 Move by black



Figure 5: Kh8 - Opponent's king can't capture your rook since it is supported by another rook in battery formation. Hence it moves to h8 which is the only free square available

Move 3 Move by white




Figure 6: Rxh7+ - Your rook captures next pawn and gives another check to opponent's king.

 $Move \ 4 \quad {\rm Move \ by \ black}$



Figure 7: Kg8 - Opponent's king moves back to g7

Move 5 Move by white




Figure 8: $\operatorname{Rag}7\#$ - Your rook from a file moves and checkmate. Opponent's king can't move since it is blocked by friendly rook. This is called Blind swine mate. This is how you can mate in 3 moves.

Right moves for the solution to the hard chess puzzle 0088

Based on the objective of the puzzle, you have to make the right moves. Following are the right moves

1. Rxg7+, Rxh7+, Rag7#

Explanation for the moves

- 1. Rxg7+ Your rook captures opponents pawn and gives check to opponent's king.
- 2. Kh8 Opponent's king can't capture your rook since it is supported by another rook in battery formation. Hence it moves to h8 which is the only free square available
- 3. Rxh7+ Your rook captures next pawn and gives another check to opponent's king.
- 4. Kg8 Opponent's king moves back to g7
- 5. Rag7# Your rook from a file moves and checkmate. Opponent's king can't move since it is blocked by friendly rook. This is called Blind swine mate. This is how you can mate in 3 moves.
- 6. For right move You have successfully executed a Blind swine mate. Keep up the good work

7. For wrong move - You could have used your rooks to capture opponent's pawns and had a Blind swine mate. Try again

Categories of hard chess puzzle 0088

This hard chess puzzle falls in these categories.

- 1. Hard chess puzzles
- 2. Mate in 3 puzzles in chess
- 3. Endgame puzzles in chess
- 4. Battery puzzles in chess
- 5. Strategy puzzles in chess
- 6. Mate pattern puzzles in chess
- 7. Rook puzzles in chess

hard chess puzzle 0088 chart



Figure 9: hard chess puzzle 88 chart 1



Figure 10: hard chess puzzle 88 chart 2



Figure 11: hard chess puzzle 88 chart 3




Figure 12: hard chess puzzle 88 chart 4

How to view the solution to hard chess puzzle 0088

To view the solution to this puzzle, follow the steps given below

- 1. Go to the puzzle page
- 2. Click the solution button (Key as shown below) to view the solution



Figure 13: Click the solution button to view solutions @ https://gbud.in/gb5bb83

How to get help for moves in the hard chess puzzle 0088

To get help or the possible next moves in the puzzle, , follow the steps given below

- 1. Go to the puzzle page
- 2. Click the help button (exclamation mark as shown below) to get help or suggestion on next possible move



Figure 14: Click the help button to get help on next move @ https://gbud. in/gb5bb83



Figure 15: Solve more hard puzzles @ https://gbud.in/chshdpz



Figure 16: Solve other puzzles @ https://gbud.in/chsgppz

© GBud Games. https://gbud.in

Play chess for free



Figure 17: Play chess online for free. Solve puzzles and play with friends

Play chess for free at https://gbud.in/chs

We present you a platform to play chess online with friends for free. No need to install any app. You can play chess for free without registration or login.

Simple. You can do several chess related activities.

- 1. solve chess puzzles
- 2. learn about chess
- 3. play chess with computer
- 4. play chess with friend
- 5. create your own chess games

© GBud Games. https://gbud.in

Access the latest version of this article at https://gbud.in/blog/game/chess/hard-chess-puzzles/hard-chess-puzzle-0088.html

- 6. fen viewer
- 7. fen editor
- 8. fen generator
- 9. pgn viewer
- 10. chess board editor
- 11. view famous chess games.



Figure 18: Solve this puzzle online by scanning this QR code or go to the link below

https://gbud.in/gb5bb83

Read the latest article on Hard Chess puzzle # 0088 - Mate in 3 moves by scanning this QR code or click the link

Previous article : « Hard Chess puzzle # 0087 - Gain opponent's queen

Next article : Hard chess puzzles »

Back to top Contact Us

 $\ensuremath{\textcircled{O}}$ GBud Games 2021