

Hard Chess Puzzle # 0065

By

G Bud Games https://gbud.in

November 6, 2021

Contents

Hard Chess puzzle $\#$ 0065 - Mate in 2 moves	4
Hard chess puzzle 0065	4
Solution to hard chess puzzle 0065	5
Solution $1 \ldots \ldots$	5
Solution $2 \ldots \ldots$	7
Right moves for the solution to the hard chess puzzle 0065	9
Explanation for the moves	9
Categories of hard chess puzzle 0065	10
How to view the solution to hard chess puzzle 0065	10
How to get help for moves in the hard chess puzzle 0065	11
Play chess for free	13

List of Figures

1	Solve this hard chess puzzle 0065. Mate in 2 moves @	
	https://gbud.in/g1pd283	4
2	Solve this hard chess puzzle online with solution @	
	https://gbud.in/g1pd283	4
3	Initial board position of hard chess puzzle 0065	5
4	Re8+ - This sacrifice of the rook is to distract or deflect the	
	opponent's knight which is guarding h7. This also opens the	
	diagonal for your queen	6
5	Nxe8 - This is one of the two legal moves available. This	
	is a zugzwang move. With this movement, knight lost its	
	support to $h7$	6
6	Qxh7# - Since the protection from the knight to h7 is re-	
	moved, queen captures the pawn and checkmate. King can	
	not capture your queen since it is in battery formation with	
	the rook. This is how you can mate in two moves	7
7	Initial board position of hard chess puzzle 0065	7
8	Re8+ - This sacrifice of the rook is to distract or deflect the	
	opponent's knight which is guarding h7. This also opens the	
	diagonal for your queen	8
9	Ng8 - Knight is protecting the king. However, it lost its	
	support to h7. This is a zugzwang move	8

10	$\mathrm{Qxh}7\#$ - Since the protection from the knight to h7 is re-	
	moved, queen captures the pawn and checkmate. King can	
	not capture your queen since it is in battery formation with	
	the rook. This is how you can mate in two moves	9
11	Click the solution button to view solutions @ https://gbud.	
	in/g1pd283	11
12	Click the help button to get help on next move @ https:	
	//gbud.in/g1pd283	12
13	Solve more hard puzzles @ https://gbud.in/chshdpz	12
14	Solve other puzzles @ https://gbud.in/chsgppz	12
15	Play chess online for free. Solve puzzles and play with friends	13
16	Solve this puzzle online by scanning this QR code or go to	
	the link below \ldots \ldots \ldots \ldots \ldots \ldots \ldots \ldots	14

Hard Chess puzzle # 0065 - Mate in 2 moves

Solve this hard chess puzzle and improve your chess games through improvement of your chess strategies and chess tactics. This hard puzzle is a subset of kids games.

Puzzle No : 0065
Difficulty level : hard
Description : Mate in 2 moves
Next Move : White
Player level : Advanced
Short URL for puzzle : https://gbud.in/g1pd283

Hard chess puzzle 0065




Figure 1: Solve this hard chess puzzle 0065. Mate in 2 moves @ https://gbud.in/g1pd283



Figure 2: Solve this hard chess puzzle online with solution @ https://gbud.in/g1pd283

Solution to hard chess puzzle 0065

At this puzzle, next move is by White. The objective of the puzzle is to mate in 2 moves.

See the interactive solution at the puzzle page

Solution 1

Initial board position This is the initial board position of hard chess puzzle 0065.



Figure 3: Initial board position of hard chess puzzle 0065

 ${\bf Move \ 1} \quad {\rm Move \ by \ white}$



Figure 4: Re8+ - This sacrifice of the rook is to distract or deflect the opponent's knight which is guarding h7. This also opens the diagonal for your queen

Move 2 Move by black




Figure 5: Nxe8 - This is one of the two legal moves available. This is a zugzwang move. With this movement, knight lost its support to h7

Move 3 Move by white




Figure 6: Qxh7# - Since the protection from the knight to h7 is removed, queen captures the pawn and checkmate. King can not capture your queen since it is in battery formation with the rook. This is how you can mate in two moves

Solution 2

Initial board position This is the initial board position of hard chess puzzle 0065.




Figure 7: Initial board position of hard chess puzzle 0065

 ${\bf Move \ 1} \quad {\rm Move \ by \ white}$



Figure 8: Re8+ - This sacrifice of the rook is to distract or deflect the opponent's knight which is guarding h7. This also opens the diagonal for your queen

Move 2 Move by black




Figure 9: Ng8 - Knight is protecting the king. However, it lost its support to h7. This is a zugzwang move

Move 3 Move by white




Figure 10: Qxh7# - Since the protection from the knight to h7 is removed, queen captures the pawn and checkmate. King can not capture your queen since it is in battery formation with the rook. This is how you can mate in two moves

Right moves for the solution to the hard chess puzzle 0065

Based on the objective of the puzzle, you have to make the right moves. Following are the right moves

1. Re8+, Qxh7#

Explanation for the moves

- 1. Re8+ This sacrifice of the rook is to distract or deflect the opponent's knight which is guarding h7. This also opens the diagonal for your queen
- 2. Qxh7# Since the protection from the knight to h7 is removed, queen captures the pawn and checkmate. King can not capture your queen since it is in battery formation with the rook. This is how you can mate in two moves
- 3. Nxe8 This is one of the two legal moves available. This is a zugzwang move. With this movement, knight lost its support to h7
- Ng8 Knight is protecting the king. However, it lost its support to h7. This is a zugzwang move

- 5. For right move You have sacrificed to have a checkmate. You did it correctly
- 6. For wrong move You could have had a checkmate after the sacrifice of your rook. Try again

Categories of hard chess puzzle 0065

This hard chess puzzle falls in these categories.

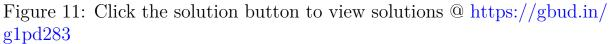
- 1. Hard chess puzzles
- 2. Sacrifice puzzles in chess
- 3. Mate in 2 puzzles in chess
- 4. Endgame puzzles in chess
- 5. Battery puzzles in chess
- 6. Strategy puzzles in chess
- 7. Zugzwang puzzles in chess
- 8. Queen puzzles in chess

How to view the solution to hard chess puzzle 0065

To view the solution to this puzzle, follow the steps given below

- 1. Go to the puzzle page
- 2. Click the solution button (Key as shown below) to view the solution





How to get help for moves in the hard chess puzzle 0065

To get help or the possible next moves in the puzzle, , follow the steps given below

- 1. Go to the puzzle page
- 2. Click the help button (exclamation mark as shown below) to get help or suggestion on next possible move



Figure 12: Click the help button to get help on next move @ https://gbud. in/g1pd283



Figure 13: Solve more hard puzzles @ https://gbud.in/chshdpz



Figure 14: Solve other puzzles @ https://gbud.in/chsgppz

Play chess for free



Figure 15: Play chess online for free. Solve puzzles and play with friends

Play chess for free at https://gbud.in/chs

We present you a platform to play chess online with friends for free. No need to install any app. You can play chess for free without registration or login.

Simple. You can do several chess related activities.

- 1. solve chess puzzles
- 2. learn about chess
- 3. play chess with computer
- 4. play chess with friend
- 5. create your own chess games
- 6. fen viewer
- 7. fen editor
- 8. fen generator
- 9. pgn viewer
- 10. chess board editor

11. view famous chess games.



Figure 16: Solve this puzzle online by scanning this QR code or go to the link below

https://gbud.in/g1pd283

Read the latest article on Hard Chess puzzle # 0065 - Mate in 2 moves by scanning this QR code or click the link

Previous article : « Hard Chess puzzle # 0064 - Mate in 2 moves

Next article : Hard chess puzzles »

Back to top Contact Us

 $\ensuremath{\mathbb{O}}$ GBud Games 2021