

Hard Chess Puzzle # 0064

Ву

G Bud Games https://gbud.in

November 6, 2021

Contents

Hard	Chess puzzle # 0064 - Mate in 2 moves	4
Hai	rd chess puzzle 0064	4
Sol	ution to hard chess puzzle 0064	5
	Solution 1	5
	Solution 2	7
	Solution 3	9
	Right moves for the solution to the hard chess puzzle 0064	11
	Explanation for the moves	11
Cat	tegories of hard chess puzzle 0064	12
		$\frac{12}{12}$
	w to view the solution to hard chess puzzle 0064	$\frac{12}{13}$
	w to get help for moves in the hard chess puzzle 0064	
Pla	y chess for free	14
T :a+	of Figures	
LIST	of Figures	
1	Solve this hard chess puzzle 0064. Mate in 2 moves @	
	https://gbud.in/gngrv93	4
2	Solve this hard chess puzzle online with solution @	
	https://gbud.in/gngrv93	4
3	Initial board position of hard chess puzzle 0064	5
4	c2+ - This is a crucial move. This will force the opponent's	
	king to move to al	6
5	Ka1 - This the only legal move available to the opponent.	
	King can not move to c1 due to the attack from your bishop	6
6	Bg7# - Bishop moves to g7 and checkmate. King has no	
	free square to move. This is how you can mate in two moves	7
7	Initial board position of hard chess puzzle 0064	7
8	c2+ - This is a crucial move. This will force the opponent's	·
<u> </u>	king to move to a1	8
9	Ka1 - This the only legal move available to the opponent.	
Ü	King can not move to c1 due to the attack from your bishop	8
10	c1=Q# - Pawn is promoted to a queen and checkmate. This	
10	is how you can mate in two moves	9
11		9
	Initial board position of hard chess puzzle 0064	9
12	c2+ - This is a crucial move. This will force the opponent's	10
10	king to move to al	10
13	Ka1 - This the only legal move available to the opponent.	4.0
	King can not move to c1 due to the attack from your bishop	10

14	c1=R# - Pawn is promoted to a rook and checkmate. This	
	is how you can mate in two moves	11
15	Click the solution button to view solutions @ https://gbud.	
	in/gngrv93	12
16	Click the help button to get help on next move @ https:	
	//gbud.in/gngrv93	13
17	Solve more hard puzzles @ https://gbud.in/chshdpz	13
18	Solve other puzzles @ https://gbud.in/chsgppz	13
19	Play chess online for free. Solve puzzles and play with friends	14
20	Solve this puzzle online by scanning this QR code or go to	
	the link below	15

Hard Chess puzzle # 0064 - Mate in 2 moves

Solve this hard chess puzzle and improve your chess games through improvement of your chess strategies and chess tactics. This hard puzzle is a subset of kids games.

Puzzle No: 0064

Difficulty level: hard

Description: Mate in 2 moves

Next Move: Black

Player level: Advanced

Short URL for puzzle: https://gbud.in/gngrv93

Hard chess puzzle 0064




Figure 1: Solve this hard chess puzzle 0064. Mate in 2 moves @ https://gbud.in/gngrv93



Figure 2: Solve this hard chess puzzle online with solution @ https://gbud.in/gngrv93

Solution to hard chess puzzle 0064

At this puzzle, next move is by Black. The objective of the puzzle is to mate in 2 moves.

See the interactive solution at the puzzle page

Solution 1

Initial board position This is the initial board position of hard chess puzzle 0064.




Figure 3: Initial board position of hard chess puzzle 0064

Move 1 Move by black




Figure 4: c2+ - This is a crucial move. This will force the opponent's king to move to a1.

Move 2 Move by white




Figure 5: Ka1 - This the only legal move available to the opponent. King can not move to c1 due to the attack from your bishop

$\mathbf{Move} \ \mathbf{3} \quad \text{Move by black}$




Figure 6: Bg7# - Bishop moves to g7 and checkmate. King has no free square to move. This is how you can mate in two moves

Solution 2

Initial board position This is the initial board position of hard chess puzzle 0064.




Figure 7: Initial board position of hard chess puzzle 0064

Move 1 Move by black




Figure 8: c2+ - This is a crucial move. This will force the opponent's king to move to a1.

Move 2 Move by white




Figure 9: Ka1 - This the only legal move available to the opponent. King can not move to c1 due to the attack from your bishop

$\mathbf{Move} \ \mathbf{3} \quad \text{Move by black}$




Figure 10: c1=Q# - Pawn is promoted to a queen and checkmate. This is how you can mate in two moves

Solution 3

Initial board position This is the initial board position of hard chess puzzle 0064.




Figure 11: Initial board position of hard chess puzzle 0064

Move 1 Move by black




Figure 12: c2+ - This is a crucial move. This will force the opponent's king to move to a1.

Move 2 Move by white




Figure 13: Ka1 - This the only legal move available to the opponent. King can not move to c1 due to the attack from your bishop

Move 3 Move by black




Figure 14: c1=R# - Pawn is promoted to a rook and checkmate. This is how you can mate in two moves

Right moves for the solution to the hard chess puzzle 0064

Based on the objective of the puzzle, you have to make the right moves. Following are the right moves

- 1. c2+, Bg7#
- 2. c2+, c1=Q#
- 3. c2+, c1=R#

Explanation for the moves

- 1. c2+ This is a crucial move. This will force the opponent's king to move to a1.
- 2. Bg7# Bishop moves to g7 and checkmate. King has no free square to move. This is how you can mate in two moves
- 3. c1=Q# Pawn is promoted to a queen and checkmate. This is how you can mate in two moves
- 4. c1=R# Pawn is promoted to a rook and checkmate. This is how you can mate in two moves
- 5. Ka1 This the only legal move available to the opponent. King can not move to c1 due to the attack from your bishop
- 6. For right move You have cornered the opponent's king and had a checkmate. Keep it up

7. For wrong move - You could have cornered the opponent's king and had a checkmate. Try again

Categories of hard chess puzzle 0064

This hard chess puzzle falls in these categories.

- 1. Hard chess puzzles
- 2. Mate in 2 puzzles in chess
- 3. Endgame puzzles in chess
- 4. Promotion puzzles in chess
- 5. Strategy puzzles in chess
- 6. Pawn puzzles in chess

How to view the solution to hard chess puzzle 0064

To view the solution to this puzzle, follow the steps given below

- 1. Go to the puzzle page
- 2. Click the solution button (Key as shown below) to view the solution

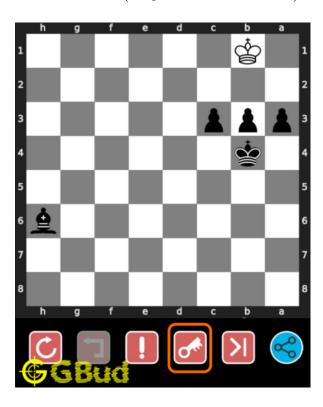


Figure 15: Click the solution button to view solutions @ https://gbud.in/gngrv93

How to get help for moves in the hard chess puzzle 0064

To get help or the possible next moves in the puzzle, , follow the steps given below

- 1. Go to the puzzle page
- 2. Click the help button (exclamation mark as shown below) to get help or suggestion on next possible move

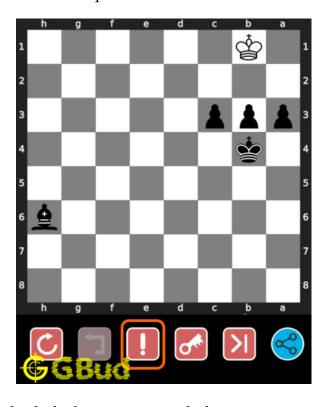


Figure 16: Click the help button to get help on next move @ https://gbud. in/gngrv93



Figure 17: Solve more hard puzzles @ https://gbud.in/chshdpz



Figure 18: Solve other puzzles @ https://gbud.in/chsgppz

Play chess for free



Figure 19: Play chess online for free. Solve puzzles and play with friends

Play chess for free at https://gbud.in/chs

We present you a platform to play chess online with friends for free. No need to install any app. You can play chess for free without registration or login.

Simple. You can do several chess related activities.

- 1. solve chess puzzles
- 2. learn about chess
- 3. play chess with computer
- 4. play chess with friend
- 5. create your own chess games

- 6. fen viewer
- 7. fen editor
- 8. fen generator
- 9. pgn viewer
- 10. chess board editor
- 11. view famous chess games.



Figure 20: Solve this puzzle online by scanning this QR code or go to the link below

https://gbud.in/gngrv93

Read the latest article on Hard Chess puzzle # 0064 - Mate in 2 moves by scanning this QR code or click the link

Previous article : « Hard Chess puzzle # 0063 - Mate in 2 moves

Next article : Hard Chess puzzle # 0065 - Mate in 2 moves »

Back to top

Contact Us

© GBud Games 2021