

Hard Chess Puzzle # 0056

Ву

G Bud Games https://gbud.in

October 28, 2021

Contents

| | d chess puzzle # 0056 |
|----------------|----------------------------------------------------------------|
| | ation to hard chess puzzle 0056 |
| ~010 | Solution 1 |
| | Right moves for the solution to the hard chess puzzle 0056 |
| | Explanation for the moves |
| Cat | egories of hard chess puzzle 0056 |
| | v to view the solution to hard chess puzzle 0056 |
| | v to get help for moves in the hard chess puzzle 0056 |
| | y chess for free |
| \mathbf{ist} | of Figures |
| 1 | Solve this hard chess puzzle 0056. Get a queen in 5 moves |
| | @ https://gbud.in/gq1h0n3 |
| 2 | Solve this hard chess puzzle online with solution @ |
| | https://gbud.in/gq1h0n3 |
| 3 | Initial board position of hard chess puzzle 0056 |
| 4 | Kc8 - Opponent's king moves closer to your pawn intending |
| | to capture it. At the same time he is also protecting his pawn |
| 5 | Ke7 - You need to capture the opponent's pawn first, which |
| | is blocking yours. This is a crucial move as your king now |
| | attacks d8 and your pawn attacks c7. Opponent's king can |
| | not move to these two squares so the opponent's king has |
| C | to move somewhere |
| 6 | Kb7 - King has to move to his right since other squares are |
| 7 | attacked by your pieces. This is a zugzwang move |
| 7 | Kxd7 - Your king captures the hanging pawn |
| 8 | Ka8 - King can not move to c file due to the presence of |
| 0 | your king |
| 9 | Kc7 - Your king moves to clear the path for the pawn |
| 10 | Ka7 - Opponent's king wanders |
| 11 12 | d7 - Pawn advances for promotion |
| 12 13 | Ka6 - Opponent's king move to a6 |
| 19 | d8=Q - Pawn is promoted to a queen. This is how you |
| 14 | promote your pawn to a queen |
| 14 | - // 9 |
| | in/gq1h0n3 |

| 15 | Click the help button to get help on next move @ https: | |
|----|-----------------------------------------------------------------|----|
| | //gbud.in/gq1h0n3 | 13 |
| 16 | Solve more hard puzzles @ https://gbud.in/chshdpz | 13 |
| 17 | Solve other puzzles @ https://gbud.in/chsgppz | 13 |
| 18 | Play chess online for free. Solve puzzles and play with friends | 14 |
| 19 | Solve this puzzle online by scanning this QR code or go to | |
| | the link below | 15 |

Hard Chess puzzle # 0056 - Get a queen in 5 moves

Solve this hard chess puzzle and improve your chess games through improvement of your chess strategies and chess tactics. This hard puzzle is a subset of kids games.

Puzzle No: 0056

Difficulty level: hard

Description: Get a queen in 5 moves

Next Move: White

Player level: Advanced

Short URL for puzzle: https://gbud.in/gq1h0n3

Hard chess puzzle 0056




Figure 1: Solve this hard chess puzzle 0056. Get a queen in 5 moves @ https://gbud.in/gq1h0n3



Figure 2: Solve this hard chess puzzle online with solution @ https://gbud.in/gq1h0n3

Solution to hard chess puzzle 0056

At this puzzle, next move is by White. The objective of the puzzle is to get a queen in 5 moves.

See the interactive solution at the puzzle page

Solution 1

Initial board position This is the initial board position of hard chess puzzle 0056.




Figure 3: Initial board position of hard chess puzzle 0056

Move 1 Move by black




Figure 4: Kc8 - Opponent's king moves closer to your pawn intending to capture it. At the same time he is also protecting his pawn

Move 2 Move by white




Figure 5: Ke7 - You need to capture the opponent's pawn first, which is blocking yours. This is a crucial move as your king now attacks d8 and your pawn attacks c7. Opponent's king can not move to these two squares so the opponent's king has to move somewhere

Move 3 Move by black




Figure 6: Kb7 - King has to move to his right since other squares are attacked by your pieces. This is a zugzwang move

Move 4 Move by white




Figure 7: Kxd7 - Your king captures the hanging pawn

$\mathbf{Move} \ \mathbf{5} \quad \text{Move by black}$




Figure 8: Ka8 - King can not move to c file due to the presence of your king

Move 6 Move by white




Figure 9: Kc7 - Your king moves to clear the path for the pawn

$\mathbf{Move}\ \mathbf{7}\quad \mathbf{Move}\ \mathbf{by}\ \mathbf{black}$




Figure 10: Ka7 - Opponent's king wanders

Move 8 Move by white




Figure 11: d7 - Pawn advances for promotion

$\mathbf{Move}\ \mathbf{9}\quad \mathbf{Move}\ \mathbf{by}\ \mathbf{black}$




Figure 12: Ka6 - Opponent's king move to a6

Move 10 Move by white




Figure 13: d8=Q - Pawn is promoted to a queen. This is how you promote your pawn to a queen

Right moves for the solution to the hard chess puzzle 0056

Based on the objective of the puzzle, you have to make the right moves. Following are the right moves

1. Ke7, Kxd7, Kc7, d7, d8=Q

Explanation for the moves

- 1. Ke7 You need to capture the opponent's pawn first, which is blocking yours. This is a crucial move as your king now attacks d8 and your pawn attacks c7. Opponent's king can not move to these two squares so the opponent's king has to move somewhere
- 2. Kxd7 Your king captures the hanging pawn
- 3. Kc7 Your king moves to clear the path for the pawn
- 4. d7 Pawn advances for promotion
- 5. d8=Q Pawn is promoted to a queen. This is how you promote your pawn to a queen
- 6. Kc8 Opponent's king moves closer to your pawn intending to capture it. At the same time he is also protecting his pawn
- 7. Kb7 King has to move to his right since other squares are attacked by your pieces. This is a zugzwang move
- 8. Ka8 King can not move to c file due to the presence of your king
- 9. Ka7 Opponent's king wanders
- 10. Ka6 Opponent's king move to a6
- 11. For right move You have pushed away the opponent's king and promoted your pawn. Good strategy
- 12. For wrong move You could have pushed the king away and promoted your pawn to a queen. Try again

Categories of hard chess puzzle 0056

This hard chess puzzle falls in these categories.

- 1. Hard chess puzzles
- 2. Fork puzzles in chess
- 3. Promotion puzzles in chess
- 4. Strategy puzzles in chess
- 5. Zugzwang puzzles in chess

How to view the solution to hard chess puzzle 0056

To view the solution to this puzzle, follow the steps given below

- 1. Go to the puzzle page
- 2. Click the solution button (Key as shown below) to view the solution

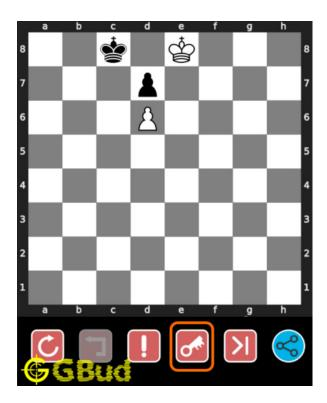


Figure 14: Click the solution button to view solutions @ https://gbud.in/gq1h0n3

How to get help for moves in the hard chess puzzle 0056

To get help or the possible next moves in the puzzle, , follow the steps given below

- 1. Go to the puzzle page
- 2. Click the help button (exclamation mark as shown below) to get help or suggestion on next possible move

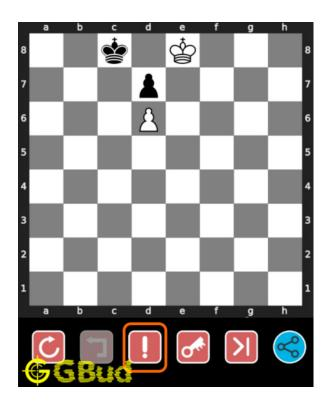


Figure 15: Click the help button to get help on next move @ https://gbud. in/gq1h0n3



Figure 16: Solve more hard puzzles @ https://gbud.in/chshdpz



Figure 17: Solve other puzzles @ https://gbud.in/chsgppz

Play chess for free



Figure 18: Play chess online for free. Solve puzzles and play with friends

Play chess for free at https://gbud.in/chs

We present you a platform to play chess online with friends for free. No need to install any app. You can play chess for free without registration or login.

Simple. You can do several chess related activities.

- 1. solve chess puzzles
- 2. learn about chess
- 3. play chess with computer
- 4. play chess with friend
- 5. create your own chess games
- 6. fen viewer
- 7. fen editor
- 8. fen generator
- 9. pgn viewer
- 10. chess board editor

11. view famous chess games.



Figure 19: Solve this puzzle online by scanning this QR code or go to the link below

https://gbud.in/gq1h0n3

Read the latest article on Hard Chess puzzle # 0056 - Get a queen in 5 moves by scanning this QR code or click the link

Previous article : « Hard Chess puzzle # 0055 - Gain queen

Next article : Hard chess puzzles »

Back to top

Contact Us

© GBud Games 2021