

Hard Chess Puzzle # 0044

Ву

G Bud Games https://gbud.in

October 16, 2021

# Contents

Hard (	Chess puzzle # 0044 - Mate in 4 moves	4
Har	d chess puzzle 0044	4
Solu	ation to hard chess puzzle 0044	5
	Solution 1	5
	Right moves for the solution to the hard chess puzzle 0044	9
	Explanation for the moves	10
Cate	egories of hard chess puzzle 0044	10
	to view the solution to hard chess puzzle 0044	10
	to get help for moves in the hard chess puzzle 0044	11
	chess for free	13
List	of Figures	
	2 2 3012 00	
1	Solve this hard chess puzzle 0044. Mate in 4 moves @	
	https://gbud.in/g0qnq63	4
2	Solve this hard chess puzzle online with solution @	
	https://gbud.in/g0qnq63	4
3	Initial board position of hard chess puzzle 0044	5
4	Nxd5 - Opponent thought that this is a best move since	
	they captured a hanging rook and at the same time opened	
	the diagonal for the queen to attack the knight. They have	
	not realised that the protection to h7 is reduced and the	
	diagonal to h8 is open	6
5	Qxh7+ - This sacrifice is required to open the h file since	
	queen and rook are in battery formation	6
6	Qxh7 - Opponent's queen is forced to capture your queen.	
	This is a zugzwang move	7
7	Rxh7 - Rook captures the queen. This rook can not be	
	captured since it is supported by the knight	7
8	Nf6 - Opponent's knight comes back to f6 after realising the	
	mistake. This will also block the bishop's access to h8 and g7	8
9	Bxf6 - Bishop captures the hanging knight	8
10	Kf8 - King is trying to escape from the threat	9
11	Rh8# - King has no free squares to move and ends in a	J
_	checkmate	9
12	Click the solution button to view solutions @ https://gbud.	_
	in/g0qnq63	11

13	Click the help button to get help on next move @ https:	
	//gbud.in/g0qnq63	12
14	Solve more hard puzzles @ https://gbud.in/chshdpz	12
15	Solve other puzzles @ https://gbud.in/chsgppz	12
16	Play chess online for free. Solve puzzles and play with friends	13
17	Solve this puzzle online by scanning this QR code or go to	
	the link below	14

## Hard Chess puzzle # 0044 - Mate in 4 moves

Solve this hard chess puzzle and improve your chess games through improvement of your chess strategies and chess tactics. This hard puzzle is a subset of kids games.

Puzzle No: 0044

Difficulty level: hard

Description: Mate in 4 moves

Next Move: White

Player level: Advanced

Short URL for puzzle: https://gbud.in/g0qnq63

## Hard chess puzzle 0044



Figure 1: Solve this hard chess puzzle 0044. Mate in 4 moves @ https://gbud.in/g0qnq63



Figure 2: Solve this hard chess puzzle online with solution @ https://gbud.in/g0qnq63

## Solution to hard chess puzzle 0044

At this puzzle, next move is by White. The objective of the puzzle is to mate in 4 moves.

See the interactive solution at the puzzle page

#### Solution 1

**Initial board position** This is the initial board position of hard chess puzzle 0044.



Figure 3: Initial board position of hard chess puzzle 0044

## Move 1 Move by black




Figure 4: Nxd5 - Opponent thought that this is a best move since they captured a hanging rook and at the same time opened the diagonal for the queen to attack the knight. They have not realised that the protection to h7 is reduced and the diagonal to h8 is open

#### Move 2 Move by white




Figure 5: Qxh7+ - This sacrifice is required to open the h file since queen and rook are in battery formation

## Move 3 Move by black




Figure 6: Qxh7 - Opponent's queen is forced to capture your queen. This is a zugzwang move

#### Move 4 Move by white




Figure 7: Rxh7 - Rook captures the queen. This rook can not be captured since it is supported by the knight.

## $\mathbf{Move} \ \mathbf{5} \quad \text{Move by black}$




Figure 8: Nf6 - Opponent's knight comes back to f6 after realising the mistake. This will also block the bishop's access to h8 and g7

#### Move 6 Move by white




Figure 9: Bxf6 - Bishop captures the hanging knight

## ${\bf Move} \ {\bf 7} \quad {\bf Move} \ {\bf by} \ {\bf black}$




Figure 10: Kf8 - King is trying to escape from the threat

## Move 8 Move by white




Figure 11: Rh8# - King has no free squares to move and ends in a checkmate

## Right moves for the solution to the hard chess puzzle 0044

Based on the objective of the puzzle, you have to make the right moves. Following are the right moves

1. Qxh7+, Rxh7, Bxf6, Rh8#

#### Explanation for the moves

- 1. Nxd5 Opponent thought that this is a best move since they captured a hanging rook and at the same time opened the diagonal for the queen to attack the knight. They have not realised that the protection to h7 is reduced and the diagonal to h8 is open
- 2. Qxh7+ This sacrifice is required to open the h file since queen and rook are in battery formation
- 3. Qxh7 Opponent's queen is forced to capture your queen. This is a zugzwang move
- 4. Rxh7 Rook captures the queen. This rook can not be captured since it is supported by the knight.
- 5. Nf6 Opponent's knight comes back to f6 after realising the mistake. This will also block the bishop's access to h8 and g7
- 6. Bxf6 Bishop captures the hanging knight
- 7. Kf8 King is trying to escape from the threat
- 8. Rh8# King has no free squares to move and ends in a checkmate
- 9. For right move You utilised the opponent's mistake effectively and won the game. Good observation of the board
- 10. For wrong move You should have won after the mistake made by the opponent. The protection to h7 is reduced. Try again

## Categories of hard chess puzzle 0044

This hard chess puzzle falls in these categories.

- 1. Hard chess puzzles
- 2. Sacrifice puzzles in chess
- 3. Endgame puzzles in chess
- 4. Battery puzzles in chess
- 5. Strategy puzzles in chess
- 6. Zugzwang puzzles in chess
- 7. Mate in 4 puzzles in chess

## How to view the solution to hard chess puzzle 0044

To view the solution to this puzzle, follow the steps given below

- 1. Go to the puzzle page
- 2. Click the solution button (Key as shown below) to view the solution



Figure 12: Click the solution button to view solutions @ https://gbud.in/g0qnq63

# How to get help for moves in the hard chess puzzle 0044

To get help or the possible next moves in the puzzle, , follow the steps given below

- 1. Go to the puzzle page
- 2. Click the help button (exclamation mark as shown below) to get help or suggestion on next possible move



Figure 13: Click the help button to get help on next move @ https://gbud. in/g0qnq63



Figure 14: Solve more hard puzzles @ https://gbud.in/chshdpz



Figure 15: Solve other puzzles @ https://gbud.in/chsgppz

## Play chess for free



Figure 16: Play chess online for free. Solve puzzles and play with friends

Play chess for free at https://gbud.in/chs

We present you a platform to play chess online with friends for free. No need to install any app. You can play chess for free without registration or login.

Simple. You can do several chess related activities.

- 1. solve chess puzzles
- 2. learn about chess
- 3. play chess with computer
- 4. play chess with friend
- 5. create your own chess games
- 6. fen viewer
- 7. fen editor
- 8. fen generator
- 9. pgn viewer
- 10. chess board editor

#### 11. view famous chess games.



Figure 17: Solve this puzzle online by scanning this QR code or go to the link below

#### https://gbud.in/g0qnq63

Read the latest article on Hard Chess puzzle # 0044 - Mate in 4 moves by scanning this QR code or click the link

Previous article : « Hard Chess puzzle # 0043 - Mate in 4 moves

Next article: Hard chess puzzles »

Back to top

Contact Us

© GBud Games 2021