

### Hard Chess Puzzle # 0041

Ву

G Bud Games https://gbud.in

October 12, 2021

### Contents

1	Har	d Chess puzzle # 0041 - Mate in 4 moves	4
	1.1	Hard chess puzzle 0041	5
	1.2	Solution to hard chess puzzle 0041	5
		1.2.1 Solution 1	6
		1.2.2 Solution 2	13
		1.2.3 Solution 3	21
		1.2.4 Right moves for the solution to the hard chess puzzle	
		$00\overline{4}1$	29
		1.2.5 Explanation for the moves	29
	1.3	Categories of hard chess puzzle 0041	30
	1.4	How to view the solution to hard chess puzzle 0041	30
	1.5	How to get help for moves in the hard chess puzzle 0041 .	31
	1.6	Play chess for free	33

## List of Figures

1.1	Solve this hard chess puzzle 0041. Mate in 4 moves @	
	https://gbud.in/ggng8v3	5
1.2	Solve this hard chess puzzle online with solution @	
	https://gbud.in/ggng8v3	5
1.3	Initial board position of hard chess puzzle 0041	6
1.4	Nxf6+ - This is a sacrifice as well as zugzwang move. This	
	forces the pawn to capture the knight so that the g file will	
	be open	7
1.5	gxf6 - Pawn captures the knight	8
1.6	Bxf6 - This move is crucial since this bishop controls e7, g7,	
	h8	9
1.7	Re8	10
1.8	Rxh7 - Rook breaks the pawn structure further	11
1.9	Kf8	12
1.10	Rh8# - King has no squares to move and ends in a checkmate	13
1.11	Initial board position of hard chess puzzle 0041	14
1.12	Nxf6+ - This is a sacrifice as well as zugzwang move. This	
	forces the pawn to capture the knight so that the g file will	
	be open	15
1.13	gxf6 - Pawn captures the knight	16
1.14	Bxf6 - This move is crucial since this bishop controls e7, g7,	
	h8	17
1.15	h6 - Pawn is moved to break the rooks attack	18
1.16	Rxh6 - Rook breaks the pawn structure further	19
1.17	Re8	20
1.18	Rh8# - King has no squares to move and ends in a checkmate	21
1.19	Initial board position of hard chess puzzle 0041	22
1.20	Nxf6+ - This is a sacrifice as well as zugzwang move. This	
	forces the pawn to capture the knight so that the g file will	
	be open	23
1.21	gxf6 - Pawn captures the knight	24

1.22	Bxf6 - This move is crucial since this bishop controls e7, g7,	
	h8	25
1.23	h5 - Pawn is moved to break the rooks attack	26
1.24	Rxh5 - Rook breaks the pawn structure further	27
1.25	Re8	28
1.26	Rh8# - King has no squares to move and ends in a checkmate	29
1.27	Click the solution button to view solutions @ https://gbud.	
	in/ggng8v3	31
1.28	Click the help button to get help on next move @ https:	
	//gbud.in/ggng8v3	32
1.29	Solve more hard puzzles @ https://gbud.in/chshdpz	32
1.30	Solve other puzzles @ https://gbud.in/chsgppz	32
1.31	Play chess online for free. Solve puzzles and play with friends	33
1.32	Solve this puzzle online by scanning this QR code or go to	
	the link below	34

### Chapter 1

# Hard Chess puzzle # 0041 - Mate in 4 moves

Solve this hard chess puzzle and improve your chess games through improvement of your chess strategies and chess tactics. This hard puzzle is a subset of kids games.

Puzzle No: 0041

Difficulty level: hard

Description : Mate in 4 moves

Next Move: White

Player level : Advanced

Short URL for puzzle: https://gbud.in/ggng8v3

#### 1.1 Hard chess puzzle 0041




Figure 1.1: Solve this hard chess puzzle 0041. Mate in 4 moves @ https://gbud.in/ggng8v3



Figure 1.2: Solve this hard chess puzzle online with solution @ https://gbud.in/ggng8v3

#### 1.2 Solution to hard chess puzzle 0041

At this puzzle, next move is by White. The objective of the puzzle is to mate in 4 moves.

See the interactive solution at the puzzle page

#### 1.2.1 Solution 1

#### 1.2.1.1 Initial board position

This is the initial board position of hard chess puzzle 0041.




Figure 1.3: Initial board position of hard chess puzzle 0041

#### 1.2.1.2 Move 1




Figure 1.4: Nxf6+ - This is a sacrifice as well as zugzwang move. This forces the pawn to capture the knight so that the g file will be open

#### 1.2.1.3 Move 2




Figure 1.5: gxf6 - Pawn captures the knight

#### 1.2.1.4 Move 3




Figure 1.6: Bxf6 - This move is crucial since this bishop controls e7, g7, h8  $\,$ 

#### 1.2.1.5 Move 4




Figure 1.7: Re8 -

#### 1.2.1.6 Move 5




Figure 1.8: Rxh7 - Rook breaks the pawn structure further

#### 1.2.1.7 Move 6




Figure 1.9: Kf8 -

#### 1.2.1.8 Move 7




Figure 1.10: Rh8# - King has no squares to move and ends in a check mate

#### 1.2.2 Solution 2

#### 1.2.2.1 Initial board position

This is the initial board position of hard chess puzzle 0041.




Figure 1.11: Initial board position of hard chess puzzle 0041

#### 1.2.2.2 Move 1




Figure 1.12: Nxf6+ - This is a sacrifice as well as zugzwang move. This forces the pawn to capture the knight so that the g file will be open

#### 1.2.2.3 Move 2




Figure 1.13: gxf6 - Pawn captures the knight

#### 1.2.2.4 Move 3




Figure 1.14: Bxf6 - This move is crucial since this bishop controls e7, g7, h8  $\,$ 

#### 1.2.2.5 Move 4




Figure 1.15: h6 - Pawn is moved to break the rooks attack

#### 1.2.2.6 Move 5




Figure 1.16: Rxh6 - Rook breaks the pawn structure further

#### 1.2.2.7 Move 6




Figure 1.17: Re8 -

#### 1.2.2.8 Move 7




Figure 1.18: Rh8# - King has no squares to move and ends in a checkmate

#### 1.2.3 Solution 3

#### 1.2.3.1 Initial board position

This is the initial board position of hard chess puzzle 0041.




Figure 1.19: Initial board position of hard chess puzzle 0041

#### 1.2.3.2 Move 1




Figure 1.20: Nxf6+ - This is a sacrifice as well as zugzwang move. This forces the pawn to capture the knight so that the g file will be open

#### 1.2.3.3 Move 2




Figure 1.21: gxf6 - Pawn captures the knight

#### 1.2.3.4 Move 3




Figure 1.22: Bxf6 - This move is crucial since this bishop controls e7, g7, h8  $\,$ 

#### 1.2.3.5 Move 4




Figure 1.23: h5 - Pawn is moved to break the rooks attack

#### 1.2.3.6 Move 5




Figure 1.24: Rxh5 - Rook breaks the pawn structure further

#### 1.2.3.7 Move 6




Figure 1.25: Re8 -

#### 1.2.3.8 Move 7




Figure 1.26: Rh8# - King has no squares to move and ends in a checkmate

### 1.2.4 Right moves for the solution to the hard chess puzzle 0041

Based on the objective of the puzzle, you have to make the right moves. Following are the right moves

- 1. Nxf6+, Bxf6, Rxh7, Rh8#
- 2. Nxf6+, Bxf6, Rxh6, Rh8#
- 3. Nxf6+, Bxf6, Rxh5, Rh8#

#### 1.2.5 Explanation for the moves

- 1. Nxf6+ This is a sacrifice as well as zugzwang move. This forces the pawn to capture the knight so that the g file will be open
- 2. Bxf6 This move is crucial since this bishop controls e7, g7, h8
- 3. Rxh7 Rook breaks the pawn structure further
- 4. Rxh6 Rook breaks the pawn structure further
- 5. Rxh5 Rook breaks the pawn structure further
- 6. Rh8# King has no squares to move and ends in a checkmate
- 7. gxf6 Pawn captures the knight
- 8. Kf8 -

- 9. h6 Pawn is moved to break the rooks attack
- 10. h5 Pawn is moved to break the rooks attack
- 11. Re8 -
- 12. For right move Your moves break the opponent's defence of pawns. Nice moves. Keep it up
- 13. For wrong move You should have broken the pawn structure by using the knight and bishop. Try again

#### 1.3 Categories of hard chess puzzle 0041

This hard chess puzzle falls in these categories.

- 1. Hard chess puzzles
- 2. Sacrifice puzzles in chess
- 3. Endgame puzzles in chess
- 4. Strategy puzzles in chess
- 5. Zugzwang puzzles in chess
- 6. Mate in 4 puzzles in chess

## 1.4 How to view the solution to hard chess puzzle 0041

To view the solution to this puzzle, follow the steps given below

- 1. Go to the puzzle page
- 2. Click the solution button (Key as shown below) to view the solution



Figure 1.27: Click the solution button to view solutions @ https://gbud.in/ggng8v3

## 1.5 How to get help for moves in the hard chess puzzle 0041

To get help or the possible next moves in the puzzle, , follow the steps given below

- 1. Go to the puzzle page
- 2. Click the help button (exclamation mark as shown below) to get help or suggestion on next possible move



Figure 1.28: Click the help button to get help on next move @ https://gbud.in/ggng8v3



Figure 1.29: Solve more hard puzzles @ https://gbud.in/chshdpz



Figure 1.30: Solve other puzzles @ https://gbud.in/chsgppz

#### 1.6 Play chess for free



Figure 1.31: Play chess online for free. Solve puzzles and play with friends

Play chess for free at https://gbud.in/chs

We present you a platform to play chess online with friends for free. No need to install any app. You can play chess for free without registration or login.

Simple. You can do several chess related activities.

- 1. solve chess puzzles
- 2. learn about chess
- 3. play chess with computer
- 4. play chess with friend
- 5. create your own chess games
- 6. fen viewer
- 7. fen editor
- 8. fen generator
- 9. pgn viewer
- 10. chess board editor
- 11. view famous chess games.



Figure 1.32: Solve this puzzle online by scanning this QR code or go to the link below

#### https://gbud.in/ggng8v3

Read the latest article on Hard Chess puzzle # 0041 - Mate in 4 moves by scanning this QR code or click the link

Previous article : « Hard Chess puzzle # 0040 - Gain queen

Next article : Hard chess puzzles »

Back to top

Contact Us

© GBud Games 2021