

Hard Chess Puzzle # 0038

By

G Bud Games https://gbud.in

October 10, 2021

Contents

Hard Chess puzzle $\#$ 0038 - Get a queen in 5 moves	4
Hard chess puzzle 0038	4
Solution to hard chess puzzle 0038	5
Solution $1 \ldots \ldots$	5
Right moves for the solution to the hard chess puzzle 0038	10
Explanation for the moves	10
Categories of hard chess puzzle 0038	11
How to view the solution to hard chess puzzle 0038	11
How to get help for moves in the hard chess puzzle 0038	12
Play chess for free	13

List of Figures

1	Solve this hard chess puzzle 0038. Get a queen in 5 moves	
	@ https://gbud.in/g7f4kb3	4
2	Solve this hard chess puzzle online with solution @	
	https://gbud.in/g7f4kb3	4
3	Initial board position of hard chess puzzle 0038	5
4	Be3+ - This bishop fork attacks both the king and rook	
	at the same time. This will remove the first threat that is	
	from rook	6
5	Kh5 - King escapes from the check threat	6
6	Bxc1 - Bishop captures the hanging rook and the c file is	
	free for the pawn to move	7
7	Ne6 - Knight is trying to target c7	7
8	Nf4+ - This check from the knight is a sacrifice move to	
	force the knight to leave e6 since it targets c7 where your	
	pawn will move next. If the knight does not move, it will	
	be captured by your knight	8
9	Nxf4 - Knight captures the hanging knight and this is a	
	Zugzwang move which is a forced move	8
10	c7 - Since the second threat is removed, the pawn moves	
	forward to become a queen.	9
11	Ne6 - Knight is trying to target c7	9
12	c8=Q - Pawn is promoted to a queen	10
13	Click the solution button to view solutions @ https://gbud.	
	in/g7f4kb3	11

14	Click the help button to get help on next move @ https:	
	//gbud.in/g7f4kb3	12
15	Solve more hard puzzles @ https://gbud.in/chshdpz	12
16	Solve other puzzles @ https://gbud.in/chsgppz	12
17	Play chess online for free. Solve puzzles and play with friends	13
18	Solve this puzzle online by scanning this QR code or go to	
	the link below \ldots \ldots \ldots \ldots \ldots \ldots \ldots \ldots \ldots	14

Hard Chess puzzle # 0038 - Get a queen in 5 moves

Solve this hard chess puzzle and improve your chess games through improvement of your chess strategies and chess tactics. This hard puzzle is a subset of kids games.

Puzzle No : 0038
Difficulty level : hard
Description : Get a queen in 5 moves
Next Move : White
Player level : Advanced
Short URL for puzzle : https://gbud.in/g7f4kb3

Hard chess puzzle 0038




Figure 1: Solve this hard chess puzzle 0038. Get a queen in 5 moves @ https://gbud.in/g7f4kb3



Figure 2: Solve this hard chess puzzle online with solution @ https://gbud.in/g7f4kb3

Solution to hard chess puzzle 0038

At this puzzle, next move is by White. The objective of the puzzle is to get a queen in 5 moves.

See the interactive solution at the puzzle page

Solution 1

Initial board position This is the initial board position of hard chess puzzle 0038.




Figure 3: Initial board position of hard chess puzzle 0038

 ${\bf Move \ 1} \quad {\rm Move \ by \ white}$




Figure 4: Be3+ - This bishop fork attacks both the king and rook at the same time. This will remove the first threat that is from rook

Move 2 Move by black




Figure 5: Kh5 - King escapes from the check threat

Move 3 Move by white




Figure 6: Bxc1 - Bishop captures the hanging rook and the c file is free for the pawn to move

Move 4 Move by black




Figure 7: Ne6 - Knight is trying to target c7

Move 5 Move by white




Figure 8: Nf4+ - This check from the knight is a sacrifice move to force the knight to leave e6 since it targets c7 where your pawn will move next. If the knight does not move, it will be captured by your knight.

Move 6 Move by black




Figure 9: Nxf4 - Knight captures the hanging knight and this is a Zugzwang move which is a forced move

Move 7 Move by white




Figure 10: c7 - Since the second threat is removed, the pawn moves forward to become a queen.

Move 8 Move by black




Figure 11: Ne6 - Knight is trying to target c7

Move 9 Move by white




Figure 12: c8=Q - Pawn is promoted to a queen

Right moves for the solution to the hard chess puzzle 0038

Based on the objective of the puzzle, you have to make the right moves. Following are the right moves

1. Be3+, Bxc1, Nf4+, c7, c8=Q

Explanation for the moves

- 1. Be3+ This bishop fork attacks both the king and rook at the same time. This will remove the first threat that is from rook
- 2. Bxc1 Bishop captures the hanging rook and the c file is free for the pawn to move
- 3. Nf4+ This check from the knight is a sacrifice move to force the knight to leave e6 since it targets c7 where your pawn will move next. If the knight does not move, it will be captured by your knight.
- 4. c7 Since the second threat is removed, the pawn moves forward to become a queen.
- 5. c8=Q Pawn is promoted to a queen
- 6. Kh5 King escapes from the check threat
- 7. Ne6 Knight is trying to target c7
- 8. Nxf4 Knight captures the hanging knight and this is a Zugzwang move which is a forced move
- 9. For right move You used bishop fork and sacrifice of the knight effectively. Keep it up

10. For wrong move - You could have used bishop fork followed by a sacrifice of a knight to remove threats from the rook and knight

Categories of hard chess puzzle 0038

This hard chess puzzle falls in these categories.

- 1. Hard chess puzzles
- 2. Sacrifice puzzles in chess
- 3. Fork puzzles in chess
- 4. Promotion puzzles in chess
- 5. Strategy puzzles in chess

How to view the solution to hard chess puzzle 0038

To view the solution to this puzzle, follow the steps given below

- 1. Go to the puzzle page
- 2. Click the solution button (Key as shown below) to view the solution

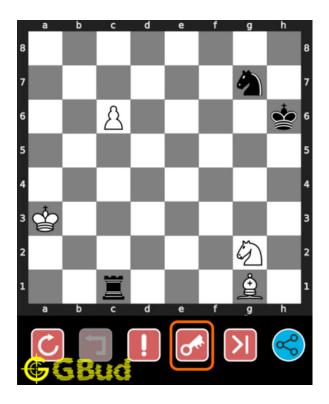


Figure 13: Click the solution button to view solutions @ https://gbud.in/g7f4kb3

How to get help for moves in the hard chess puzzle 0038

To get help or the possible next moves in the puzzle, , follow the steps given below

- 1. Go to the puzzle page
- 2. Click the help button (exclamation mark as shown below) to get help or suggestion on next possible move

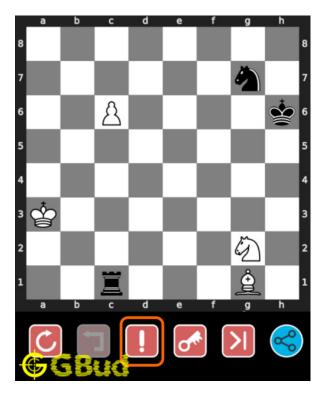


Figure 14: Click the help button to get help on next move @ https://gbud. in/g7f4kb3



Figure 15: Solve more hard puzzles @ https://gbud.in/chshdpz



Figure 16: Solve other puzzles @ https://gbud.in/chsgppz

© GBud Games. https://gbud.in

Play chess for free



Figure 17: Play chess online for free. Solve puzzles and play with friends

Play chess for free at https://gbud.in/chs

We present you a platform to play chess online with friends for free. No need to install any app. You can play chess for free without registration or login.

Simple. You can do several chess related activities.

- 1. solve chess puzzles
- 2. learn about chess
- 3. play chess with computer
- 4. play chess with friend
- 5. create your own chess games

© GBud Games. https://gbud.in

Access the latest version of this article at https://gbud.in/blog/game/chess/hard-chess-puzzles/hard-chess-puzzle-0038.html

- 6. fen viewer
- 7. fen editor
- 8. fen generator
- 9. pgn viewer
- 10. chess board editor
- 11. view famous chess games.



Figure 18: Solve this puzzle online by scanning this QR code or go to the link below

https://gbud.in/g7f4kb3

Read the latest article on Hard Chess puzzle # 0038 - Get a queen in 5 moves by scanning this QR code or click the link

Previous article : « Hard Chess puzzle # 0037 - Mate in 3 moves

Next article : Hard chess puzzles »

Back to top Contact Us

 $\ensuremath{\textcircled{O}}$ GBud Games 2021