

# Hard Chess Puzzle # 0026

Ву

G Bud Games https://gbud.in

September 28, 2021

# Contents

1	Har	$^{ m cd}$ Chess puzzle $\#$ 0026 - Mate in 3 moves	<b>4</b>
	1.1	Hard chess puzzle 0026	5
	1.2	Solution to hard chess puzzle 0026	5
		1.2.1 Solution 1	6
		1.2.2 Solution 2	11
		1.2.3 Solution 3	17
		1.2.4 Solution 4	23
		1.2.5 Right moves for the solution to the hard chess puzzle	
		$00\overline{26}$	29
		1.2.6 Explanation for the moves	29
	1.3	Categories of hard chess puzzle 0026	30
	1.4	How to view the solution to hard chess puzzle 0026	30
	1.5	How to get help for moves in the hard chess puzzle 0026.	31
	1.6	Play chess for free	33

# List of Figures

1.1	Solve this hard chess puzzle 0026. Mate in 3 moves @
	https://gbud.in/g49z063
1.2	Solve this hard chess puzzle online with solution @
	https://gbud.in/g49z063
1.3	Initial board position of hard chess puzzle 0026
1.4	Nd6+ - This is a two purpose move. First one is the attack
	on the king and the second one is to open the file for the
	rook
1.5	Ke7
1.6	Qa7+ - This will force the king to move to the eighth rank
1.7	Kf8 - King has the only option to move to eighth rank
1.8	Qf7# - The queen can not be captured since it is supported
	by the knight
1.9	Initial board position of hard chess puzzle 0026
1.10	Nd6+ - This is a two purpose move. First one is the attack
	on the king and the second one is to open the file for the
	rook
1.11	Ke7
1.12	Qa7+ - This will force the king to move to the eighth rank
1.13	Kf8 - King has the only option to move to eighth rank
1.14	Rc8# - This is called ladder mate
1.15	Initial board position of hard chess puzzle 0026
1.16	Nd6+ - This is a two purpose move. First one is the attack
	on the king and the second one is to open the file for the
	rook
1.17	Ke7
1.18	Qa7+ - This will force the king to move to the eighth rank
1.19	Kd8 - King has the only option to move to eighth rank
1.20	Rc8# - This is called ladder mate
1.21	Initial board position of hard chess puzzle 0026

Nd6+ - This is a two purpose move. First one is the attack	
on the king and the second one is to open the file for the	
rook	25
Ke7	26
Qa7+ - This will force the king to move to the eighth rank	27
Kd8 - King has the only option to move to eighth rank	28
Qc7# - The queen can not be captured since it is supported	
by the rook	29
Click the solution button to view solutions @ https://gbud.	
in/g49z063	31
Click the help button to get help on next move @ https:	
//gbud.in/g49z063	32
Solve more hard puzzles @ https://gbud.in/chshdpz	32
Solve other puzzles @ https://gbud.in/chsgppz	32
	33
	34
	on the king and the second one is to open the file for the rook

# Chapter 1

# Hard Chess puzzle # 0026 - Mate in 3 moves

Solve this hard chess puzzle and improve your chess games through improvement of your chess strategies and chess tactics. This hard puzzle is a subset of kids games.

Puzzle No: 0026

Difficulty level: hard

Description : Mate in 3 moves

Next Move: White

Player level : Advanced

Short URL for puzzle: https://gbud.in/g49z063

### 1.1 Hard chess puzzle 0026




Figure 1.1: Solve this hard chess puzzle 0026. Mate in 3 moves @ https://gbud.in/g49z063



Figure 1.2: Solve this hard chess puzzle online with solution @ https://gbud.in/g49z063

### 1.2 Solution to hard chess puzzle 0026

At this puzzle, next move is by White. The objective of the puzzle is to mate in 3 moves.

See the solution at the puzzle page

#### 1.2.1 Solution 1

#### 1.2.1.1 Initial board position

This is the initial board position of hard chess puzzle 0026.




Figure 1.3: Initial board position of hard chess puzzle 0026

#### 1.2.1.2 Move 1



Figure 1.4: Nd6+ - This is a two purpose move. First one is the attack on the king and the second one is to open the file for the rook.

#### 1.2.1.3 Move 2



Figure 1.5: Ke7 -

#### 1.2.1.4 Move 3




Figure 1.6: Qa7+ - This will force the king to move to the eighth rank

#### 1.2.1.5 Move 4



Figure 1.7: Kf8 - King has the only option to move to eighth rank

#### 1.2.1.6 Move 5



Figure 1.8: Qf7# - The queen can not be captured since it is supported by the knight.

#### 1.2.2 Solution 2

#### 1.2.2.1 Initial board position

This is the initial board position of hard chess puzzle 0026.




Figure 1.9: Initial board position of hard chess puzzle 0026

#### 1.2.2.2 Move 1




Figure 1.10: Nd6+ - This is a two purpose move. First one is the attack on the king and the second one is to open the file for the rook.

#### 1.2.2.3 Move 2




Figure 1.11: Ke7 -

#### 1.2.2.4 Move 3




Figure 1.12: Qa7+ - This will force the king to move to the eighth rank

#### 1.2.2.5 Move 4




Figure 1.13: Kf8 - King has the only option to move to eighth rank

#### 1.2.2.6 Move 5




Figure 1.14: Rc8# - This is called ladder mate

### 1.2.3 Solution 3

#### 1.2.3.1 Initial board position

This is the initial board position of hard chess puzzle 0026.




Figure 1.15: Initial board position of hard chess puzzle 0026

#### 1.2.3.2 Move 1




Figure 1.16: Nd6+ - This is a two purpose move. First one is the attack on the king and the second one is to open the file for the rook.

#### 1.2.3.3 Move 2




Figure 1.17: Ke7 -

#### 1.2.3.4 Move 3




Figure 1.18: Qa7+ - This will force the king to move to the eighth rank

#### 1.2.3.5 Move 4




Figure 1.19: Kd8 - King has the only option to move to eighth rank

#### 1.2.3.6 Move 5




Figure 1.20: Rc8# - This is called ladder mate

### 1.2.4 Solution 4

#### 1.2.4.1 Initial board position

This is the initial board position of hard chess puzzle 0026.




Figure 1.21: Initial board position of hard chess puzzle 0026

#### 1.2.4.2 Move 1



Figure 1.22: Nd6+ - This is a two purpose move. First one is the attack on the king and the second one is to open the file for the rook.

#### 1.2.4.3 Move 2




Figure 1.23: Ke7 -

#### 1.2.4.4 Move 3




Figure 1.24: Qa7+ - This will force the king to move to the eighth rank

#### 1.2.4.5 Move 4




Figure 1.25: Kd8 - King has the only option to move to eighth rank

#### 1.2.4.6 Move 5




Figure 1.26: Qc7# - The queen can not be captured since it is supported by the rook.

# 1.2.5 Right moves for the solution to the hard chess puzzle 0026

Based on the objective of the puzzle, you have to make the right moves. Following are the right moves

- 1. Nd6+, Qa7+, Qf7#
- 2. Nd6+, Qa7+, Qe7#
- 3. Nd6+, Qa7+, Rc8#
- 4. Nd6+, Qa7+, Qc7#

#### 1.2.6 Explanation for the moves

- 1. Nd6+ This is a two purpose move. First one is the attack on the king and the second one is to open the file for the rook.
- 2. Qa7+ This will force the king to move to the eighth rank
- 3. Qf7# The queen can not be captured since it is supported by the knight.
- 4. Qe7# The queen can not be captured since it is supported by the knight.

- 5. Qc7# The queen can not be captured since it is supported by the rook.
- 6. Rc8# This is called ladder mate
- 7. Ke7 -
- 8. Kf8 King has the only option to move to eighth rank
- 9. Kd8 King has the only option to move to eighth rank
- 10. Ke8 King has the only option to move to eighth rank
- 11. For right move These are the right moves to win. Good work
- 12. For wrong move You had rook and queen which could have been moved effectively to have a checkmate in three moves. Try again

## 1.3 Categories of hard chess puzzle 0026

This hard chess puzzle falls in these categories.

- 1. Hard chess puzzles
- 2. Mate in 3 puzzles in chess
- 3. Endgame puzzles in chess

# 1.4 How to view the solution to hard chess puzzle 0026

To view the solution to this puzzle, follow the steps given below

- 1. Go to the puzzle page
- 2. Click the solution button (Key as shown below) to view the solution



Figure 1.27: Click the solution button to view solutions @ https://gbud.in/g49z063

# 1.5 How to get help for moves in the hard chess puzzle 0026

To get help or the possible next moves in the puzzle, , follow the steps given below

- 1. Go to the puzzle page
- 2. Click the help button (exclamation mark as shown below) to get help or suggestion on next possible move



Figure 1.28: Click the help button to get help on next move @ https://gbud.in/g49z063



Figure 1.29: Solve more hard puzzles @ https://gbud.in/chshdpz



Figure 1.30: Solve other puzzles @ https://gbud.in/chsgppz

### 1.6 Play chess for free



Figure 1.31: Play chess online for free. Solve puzzles and play with friends

Play chess for free at https://gbud.in/chs

We present you a platform to play chess online with friends for free. No need to install any app. You can play chess for free without registration or login.

Simple. You can do several chess related activities.

- 1. solve chess puzzles
- 2. learn about chess
- 3. play chess with computer
- 4. play chess with friend
- 5. create your own chess games
- 6. fen viewer
- 7. fen editor
- 8. fen generator
- 9. pgn viewer
- 10. chess board editor
- 11. view famous chess games.



Figure 1.32: Solve this puzzle online by scanning this QR code or go to the link below

#### https://gbud.in/g49z063

Read the latest article on Hard Chess puzzle # 0026 - Mate in 3 moves by scanning this QR code or click the link

Previous article : « Hard Chess puzzle # 0025 - Avoid checkmate in 2 moves

Next article : Hard chess puzzles  $\gg$ 

Back to top Contact Us

© GBud Games 2021