

### Hard Chess Puzzle # 0023

Ву

G Bud Games https://gbud.in

September 25, 2021

## Contents

1	Har	d Chess puzzle $\#$ 0023 - Mate in 5 moves	4
	1.1	Hard chess puzzle 0023	5
	1.2	Solution to hard chess puzzle 0023	5
		1.2.1 Solution 1	6
		1.2.2 Solution 2	15
		1.2.3 Right moves for the solution to the hard chess puzzle	
		0023	25
		1.2.4 Explanation for the moves	25
	1.3	Categories of hard chess puzzle 0023	26
	1.4	How to view the solution to hard chess puzzle 0023	26
	1.5	How to get help for moves in the hard chess puzzle 0023 .	27
	1.6	Play chess for free	29

# List of Figures

1.1	Solve this hard chess puzzle 0023. Mate in 5 moves @	
	https://gbud.in/g5mlr03	5
1.2	Solve this hard chess puzzle online with solution @	
	https://gbud.in/g5mlr03	5
1.3	Initial board position of hard chess puzzle 0023	6
1.4	Rc2+ - This check has two purposes. first one is to force the	
	king to move to first rank and the second one is to remove	
	the pawn at b2 that stops the promotion of your pawn	7
1.5	Kg1 - The king has to move to first rank since the third	
	rank is attacked by your king	8
1.6	Rxb2 - The obstacle to the promotion is removed	9
1.7	Kf1 - Opponent king can move only along the first rank	
	since second rank is attacked by your rook	10
1.8	a3 - Only two more squares to become a queen or rook	11
1.9	Ke1 - The king is moving towards your rook intending to	
	capture it	12
1.10	a2 - Opponents king is also nearby	13
1.11	Kd1 - The king has to move only one more square for it to	
	go near your rook to capture it. You have to end the game	
	before that	14
1.12	a1=Q# - The pawn is promoted to a queen and had a	
	checkmate. This checkmate is called ladder mate	15
	Initial board position of hard chess puzzle 0023	16
1.14	Rc2+ - This check has two purposes. first one is to force the	
	king to move to first rank and the second one is to remove	
	the pawn at b2 that stops the promotion of your pawn	17
1.15	Kg1 - The king has to move to first rank since the third	
	rank is attacked by your king	18
	Rxb2 - The obstacle to the promotion is removed	19
1.17	Kf1 - Opponent king can move only along the first rank	
	since second rank is attacked by your rook	20
1.18	a3 - Only two more squares to become a queen or rook	21

1.19	Ke1 - The king is moving towards your rook intending to	
	capture it	22
1.20	a2 - Opponents king is also nearby	23
1.21	Kd1 - The king has to move only one more square for it to	
	go near your rook to capture it. You have to end the game	
	before that	24
1.22	a1=R# - The pawn is promoted to a rook and had a check-	
	mate. This checkmate is called ladder mate	25
1.23	Click the solution button to view solutions @ https://gbud.	
	in/g5mlr03	27
1.24	Click the help button to get help on next move @ https:	
	//gbud.in/g5mlr03	28
1.25	Solve more hard puzzles @ https://gbud.in/chshdpz	28
	Solve other puzzles @ https://gbud.in/chsgppz	28
	Play chess online for free. Solve puzzles and play with friends	29
	Solve this puzzle online by scanning this QR code or go to	
	the link below	30

### Chapter 1

# Hard Chess puzzle # 0023 - Mate in 5 moves

Solve this hard chess puzzle and improve your chess games through improvement of your chess strategies and chess tactics. This hard puzzle is a subset of kids games.

Puzzle No: 0023

Difficulty level: hard

Description : Mate in 5 moves

Next Move: Black

Player level : Advanced

Short URL for puzzle : https://gbud.in/g5mlr03

#### 1.1 Hard chess puzzle 0023




Figure 1.1: Solve this hard chess puzzle 0023. Mate in 5 moves @ https://gbud.in/g5mlr03



Figure 1.2: Solve this hard chess puzzle online with solution @ https://gbud.in/g5mlr03

#### 1.2 Solution to hard chess puzzle 0023

At this puzzle, next move is by Black. The objective of the puzzle is to mate in 5 moves.

See the solution at the puzzle page

#### 1.2.1 Solution 1

#### 1.2.1.1 Initial board position

This is the initial board position of hard chess puzzle 0023.




Figure 1.3: Initial board position of hard chess puzzle 0023

#### 1.2.1.2 Move 1




Figure 1.4: Rc2+ - This check has two purposes. first one is to force the king to move to first rank and the second one is to remove the pawn at b2 that stops the promotion of your pawn

#### 1.2.1.3 Move 2




Figure 1.5: Kg1 - The king has to move to first rank since the third rank is attacked by your king

#### 1.2.1.4 Move 3




Figure 1.6: Rxb2 - The obstacle to the promotion is removed

#### 1.2.1.5 Move 4




Figure 1.7: Kf1 - Opponent king can move only along the first rank since second rank is attacked by your rook

#### 1.2.1.6 Move 5




Figure 1.8: a3 - Only two more squares to become a queen or rook.

#### 1.2.1.7 Move 6




Figure 1.9: Ke1 - The king is moving towards your rook intending to capture it

#### 1.2.1.8 Move 7




Figure 1.10: a2 - Opponents king is also nearby

#### 1.2.1.9 Move 8




Figure 1.11: Kd1 - The king has to move only one more square for it to go near your rook to capture it. You have to end the game before that

#### 1.2.1.10 Move 9




Figure 1.12: a1=Q# - The pawn is promoted to a queen and had a checkmate. This checkmate is called ladder mate

#### 1.2.2 Solution 2

#### 1.2.2.1 Initial board position

This is the initial board position of hard chess puzzle 0023.




Figure 1.13: Initial board position of hard chess puzzle 0023

#### 1.2.2.2 Move 1




Figure 1.14: Rc2+ - This check has two purposes. first one is to force the king to move to first rank and the second one is to remove the pawn at b2 that stops the promotion of your pawn

#### 1.2.2.3 Move 2




Figure 1.15: Kg1 - The king has to move to first rank since the third rank is attacked by your king

#### 1.2.2.4 Move 3




Figure 1.16: Rxb2 - The obstacle to the promotion is removed

#### 1.2.2.5 Move 4




Figure 1.17: Kf1 - Opponent king can move only along the first rank since second rank is attacked by your rook

#### 1.2.2.6 Move 5




Figure 1.18: a3 - Only two more squares to become a queen or rook.

#### 1.2.2.7 Move 6




Figure 1.19: Ke1 - The king is moving towards your rook intending to capture it

#### 1.2.2.8 Move 7




Figure 1.20: a2 - Opponents king is also nearby

#### 1.2.2.9 Move 8




Figure 1.21: Kd1 - The king has to move only one more square for it to go near your rook to capture it. You have to end the game before that

#### 1.2.2.10 Move 9




Figure 1.22: a1=R# - The pawn is promoted to a rook and had a checkmate. This checkmate is called ladder mate

# 1.2.3 Right moves for the solution to the hard chess puzzle 0023

Based on the objective of the puzzle, you have to make the right moves. Following are the right moves

- 1. Rc2+, Rxb2, a3, a2, a1=Q#
- 2. Rc2+, Rxb2, a3, a2, a1=R#

#### 1.2.4 Explanation for the moves

- 1. Kg1 The king has to move to first rank since the third rank is attacked by your king
- 2. Kf1 Opponent king can move only along the first rank since second rank is attacked by your rook
- 3. Ke1 The king is moving towards your rook intending to capture it
- 4. Kd1 The king has to move only one more square for it to go near your rook to capture it. You have to end the game before that
- 5. Rc2+ This check has two purposes. first one is to force the king to move to first rank and the second one is to remove the pawn at b2

- that stops the promotion of your pawn
- 6. Rxb2 The obstacle to the promotion is removed
- 7. a3 Only two more squares to become a queen or rook.
- 8. a2 Opponents king is also nearby
- 9. a1=Q# The pawn is promoted to a queen and had a checkmate. This checkmate is called ladder mate
- 10. a1=R# The pawn is promoted to a rook and had a checkmate. This checkmate is called ladder mate
- 11. For right move It needs tremendous effort to calculate these long moves. You have that persistance
- 12. For wrong move It seems you lost somewhere, correct your mistakes. You can do it.

#### 1.3 Categories of hard chess puzzle 0023

This hard chess puzzle falls in these categories.

- 1. Hard chess puzzles
- 2. Endgame puzzles in chess
- 3. Promotion puzzles in chess

# 1.4 How to view the solution to hard chess puzzle 0023

To view the solution to this puzzle, follow the steps given below

- 1. Go to the puzzle page
- 2. Click the solution button (Key as shown below) to view the solution

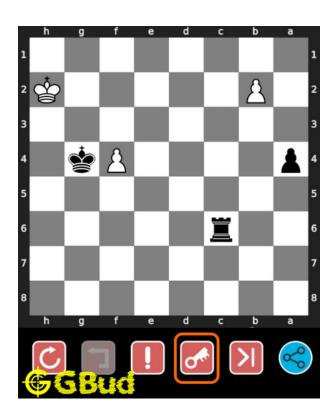


Figure 1.23: Click the solution button to view solutions @ https://gbud.in/g5mlr03

# 1.5 How to get help for moves in the hard chess puzzle 0023

To get help or the possible next moves in the puzzle, , follow the steps given below

- 1. Go to the puzzle page
- 2. Click the help button (exclamation mark as shown below) to get help or suggestion on next possible move

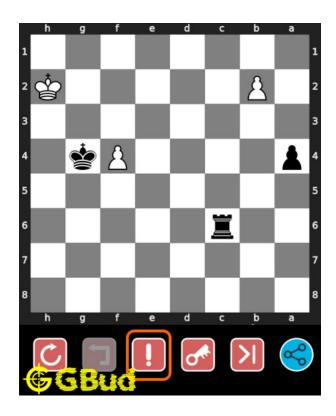


Figure 1.24: Click the help button to get help on next move @ https://gbud.in/g5mlr03



Figure 1.25: Solve more hard puzzles @ https://gbud.in/chshdpz



Figure 1.26: Solve other puzzles @ https://gbud.in/chsgppz

#### 1.6 Play chess for free



Figure 1.27: Play chess online for free. Solve puzzles and play with friends

Play chess for free at https://gbud.in/chs

We present you a platform to play chess online with friends for free. No need to install any app. You can play chess for free without registration or login.

Simple. You can do several chess related activities.

- 1. solve chess puzzles
- 2. learn about chess
- 3. play chess with computer
- 4. play chess with friend
- 5. create your own chess games
- 6. fen viewer
- 7. fen editor
- 8. fen generator
- 9. pgn viewer
- 10. chess board editor
- 11. view famous chess games.



Figure 1.28: Solve this puzzle online by scanning this QR code or go to the link below

#### https://gbud.in/g5mlr03

Read the latest article on Hard Chess puzzle # 0023 - Mate in 5 moves by scanning this QR code or click the link

Previous article : « Hard Chess puzzle # 0022 - Mate in 3 moves

Next article : Hard chess puzzles »

Back to top

Contact Us

© GBud Games 2021