

Hard Chess Puzzle # 0022

By

G Bud Games https://gbud.in

September 25, 2021

Contents

1	Har	d Chess puzzle # 0022 - Mate in 3 moves	4
	1.1	Hard chess puzzle 0022	5
	1.2	Solution to hard chess puzzle 0022	5
		1.2.1 Solution $1 \ldots \ldots$	6
		1.2.2 Solution $2 \ldots \ldots$	11
		1.2.3 Solution $3 \ldots \ldots$	17
		1.2.4 Right moves for the solution to the hard chess puzzle	
		0022	23
		1.2.5 Explanation for the moves	23
	1.3	Categories of hard chess puzzle 0022	24
	1.4	How to view the solution to hard chess puzzle 0022	24
	1.5	How to get help for moves in the hard chess puzzle 0022 .	25
	1.6	Play chess for free	27

List of Figures

1.1	Solve this hard chess puzzle 0022. Mate in 3 moves @
	https://gbud.in/ggbrx43
1.2	Solve this hard chess puzzle online with solution @
	https://gbud.in/ggbrx43
1.3	Initial board position of hard chess puzzle 0022
1.4	Qd8+ - This is a decoy to pull the king to a vulnerable
	square. The queen is sacrificed for a purpose
1.5	Kxd8 - The king is forced to captured the queen as it has
	no other squares to move. It is falling into the trap
1.6	Nc6+ - This is a double discovered attack since the knight
	also attacks the king and it opens another attack from the
	rook. The king is forced to move
1.7	Ke8 - The king moves to e8 as it is one of the two squares
	free
1.8	Rd8# - The rook can not be captured since it is supported
	by the knight
1.9	Initial board position of hard chess puzzle 0022
1.10	Qd8+ - This is a decoy to pull the king to a vulnerable
	square. The queen is sacrificed for a purpose
1.11	Kxd8 - The king is forced to captured the queen as it has
	no other squares to move. It is falling into the trap
1.12	Nc6+ - This is a double discovered attack since the knight
	also attacks the king and it opens another attack from the
	rook. The king is forced to move
1.13	Kc8 - The king moves to c8 as it is one of the two squares
	free
1.14	Rd8# - The rook can not be captured since it is supported
	by the knight
	1 1
1.16	Qd8+ - This is a decoy to pull the king to a vulnerable
	square. The queen is sacrificed for a purpose

1.17	Kxd8 - The king is forced to captured the queen as it has no other squares to move. It is falling into the trap	20
1.18	Nc6+ - This is a double discovered attack since the knight	
	also attacks the king and it opens another attack from the rook. The king is forced to move.	21
1.19	Kc8 - The king moves to c8 as it is one of the two squares	<i>4</i> 1
	free	22
1.20	Na7# - The knight can not be captured by any piece and	
	the king can not move to d file due to the presence of the	
	rook. Hence it is a checkmate	23
1.21	Click the solution button to view solutions @ https://gbud.	
	in/ggbrx43	25
1.22	Click the help button to get help on next move @ https:	
	//gbud.in/ggbrx43	26
1.23	Solve more hard puzzles @ https://gbud.in/chshdpz	26
1.24	Solve other puzzles @ https://gbud.in/chsgppz	26
1.25	Play chess online for free. Solve puzzles and play with friends	27
1.26	Solve this puzzle online by scanning this QR code or go to	
	the link below	28

Chapter 1 Hard Chess puzzle # 0022 - Mate in 3 moves

Solve this hard chess puzzle and improve your chess games through improvement of your chess strategies and chess tactics. This hard puzzle is a subset of kids games.

Puzzle No : 0022
Difficulty level : hard
Description : Mate in 3 moves
Next Move : White
Player level : Advanced
Short URL for puzzle : https://gbud.in/ggbrx43

1.1 Hard chess puzzle 0022



Figure 1.1: Solve this hard chess puzzle 0022. Mate in 3 moves @ https://gbud.in/ggbrx43



Figure 1.2: Solve this hard chess puzzle online with solution @ https://gbud.in/ggbrx43

1.2 Solution to hard chess puzzle 0022

At this puzzle, next move is by White. The objective of the puzzle is to mate in 3 moves.

See the solution at the puzzle page

1.2.1 Solution 1

1.2.1.1 Initial board position

This is the initial board position of hard chess puzzle 0022.




Figure 1.3: Initial board position of hard chess puzzle 0022

1.2.1.2 Move 1




Figure 1.4: Qd8+ - This is a decoy to pull the king to a vulnerable square. The queen is sacrificed for a purpose

1.2.1.3 Move 2




Figure 1.5: Kxd8 - The king is forced to captured the queen as it has no other squares to move. It is falling into the trap

1.2.1.4 Move 3




Figure 1.6: Nc6+ - This is a double discovered attack since the knight also attacks the king and it opens another attack from the rook. The king is forced to move.

1.2.1.5 Move 4




Figure 1.7: Ke8 - The king moves to e8 as it is one of the two squares free

1.2.1.6 Move 5




Figure 1.8: Rd8# - The rook can not be captured since it is supported by the knight

1.2.2 Solution 2

1.2.2.1 Initial board position

This is the initial board position of hard chess puzzle 0022.




Figure 1.9: Initial board position of hard chess puzzle 0022

1.2.2.2 Move 1




Figure 1.10: Qd8+ - This is a decoy to pull the king to a vulnerable square. The queen is sacrificed for a purpose

1.2.2.3 Move 2




Figure 1.11: Kxd8 - The king is forced to captured the queen as it has no other squares to move. It is falling into the trap

1.2.2.4 Move 3




Figure 1.12: Nc6+ - This is a double discovered attack since the knight also attacks the king and it opens another attack from the rook. The king is forced to move.

1.2.2.5 Move 4




Figure 1.13: Kc8 - The king moves to c8 as it is one of the two squares free

1.2.2.6 Move 5




Figure 1.14: Rd8# - The rook can not be captured since it is supported by the knight

1.2.3 Solution 3

1.2.3.1 Initial board position

This is the initial board position of hard chess puzzle 0022.




Figure 1.15: Initial board position of hard chess puzzle 0022

1.2.3.2 Move 1




Figure 1.16: Qd8+ - This is a decoy to pull the king to a vulnerable square. The queen is sacrificed for a purpose

1.2.3.3 Move 2




Figure 1.17: Kxd8 - The king is forced to captured the queen as it has no other squares to move. It is falling into the trap

1.2.3.4 Move 3




Figure 1.18: Nc6+ - This is a double discovered attack since the knight also attacks the king and it opens another attack from the rook. The king is forced to move.

1.2.3.5 Move 4




Figure 1.19: Kc8 - The king moves to c8 as it is one of the two squares free

1.2.3.6 Move 5




Figure 1.20: Na7# - The knight can not be captured by any piece and the king can not move to d file due to the presence of the rook. Hence it is a checkmate

1.2.4 Right moves for the solution to the hard chess puzzle 0022

Based on the objective of the puzzle, you have to make the right moves. Following are the right moves

- 1. Qd8+, Nc6+, Rd8#
- 2. Qd8+, Nc6+, Na7#

1.2.5 Explanation for the moves

- 1. Qd8+ This is a decoy to pull the king to a vulnerable square. The queen is sacrificed for a purpose
- 2. Nc6+ This is a double discovered attack since the knight also attacks the king and it opens another attack from the rook. The king is forced to move.
- 3. Rd8# The rook can not be captured since it is supported by the knight

- 4. Na7# The knight can not be captured by any piece and the king can not move to d file due to the presence of the rook. Hence it is a checkmate
- 5. Kxd8 The king is forced to captured the queen as it has no other squares to move. It is falling into the trap
- 6. Ke8 The king moves to e8 as it is one of the two squares free
- 7. Kc8 The king moves to c8 as it is one of the two squares free
- 8. For right move You know exactly which moves will give you victory
- 9. For wrong move You might want to revise your moves as you missed the winning moves

1.3 Categories of hard chess puzzle 0022

This hard chess puzzle falls in these categories.

- 1. Hard chess puzzles
- 2. Sacrifice puzzles in chess
- 3. Mate in 3 puzzles in chess
- 4. Endgame puzzles in chess
- 5. Decoy puzzles in chess

1.4 How to view the solution to hard chess puzzle 0022

To view the solution to this puzzle, follow the steps given below

- 1. Go to the puzzle page
- 2. Click the solution button (Key as shown below) to view the solution



Figure 1.21: Click the solution button to view solutions @ https://gbud. in/ggbrx43

1.5 How to get help for moves in the hard chess puzzle 0022

To get help or the possible next moves in the puzzle, , follow the steps given below

- 1. Go to the puzzle page
- 2. Click the help button (exclamation mark as shown below) to get help or suggestion on next possible move



Figure 1.22: Click the help button to get help on next move @ https://gbud.in/ggbrx43



Figure 1.23: Solve more hard puzzles @ https://gbud.in/chshdpz



Figure 1.24: Solve other puzzles @ https://gbud.in/chsgppz

1.6 Play chess for free



Figure 1.25: Play chess online for free. Solve puzzles and play with friends

Play chess for free at https://gbud.in/chs

We present you a platform to play chess online with friends for free. No need to install any app. You can play chess for free without registration or login.

Simple. You can do several chess related activities.

- 1. solve chess puzzles
- 2. learn about chess
- 3. play chess with computer
- 4. play chess with friend
- 5. create your own chess games
- 6. fen viewer
- 7. fen editor
- 8. fen generator
- 9. pgn viewer
- 10. chess board editor
- 11. view famous chess games.



Figure 1.26: Solve this puzzle online by scanning this QR code or go to the link below

https://gbud.in/ggbrx43

Read the latest article on Hard Chess puzzle # 0022 - Mate in 3 moves by scanning this QR code or click the link

Previous article : « Hard Chess puzzle # 0021 - Mate in 3 moves

Next article : Hard Chess puzzle # 0023 - Mate in 5 moves »

Back to top Contact Us

 $\ensuremath{\mathbb{O}}$ GBud Games 2021